

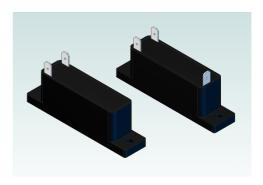


FEATURES

- -Compact module design (standard power module fixing)
- -High reliability
- -Wide range
- -Short delivery time
- -Low cost
- -Ready to use

APPLICATION

- -AC thyristor control equipment
- -Rectifiers (diode / thyristor circuits)
- -Output filter



non-contractual image

STANDARD PRODUC	T LIST									
PRODUCT REFERENCE	CONFIGURATION	Resistance value	Maxim um power instantaneous dissipation	C value	Typical maximum nominal working voltage	i v aristori		ı varistor rgy	Dimensions figure	Circuit configuration
■ not for newdesign	CON	Res	Max ins d		V _{RMS}		10/1000µs	2ms	<u> </u>	8
SCRC0,068/150T	Single RC	150	6 W.	0,068µF	700 V (1)		NA		1	_
SCRC0,22/56T	Sirigle RC	56	10 W.	0,22µF	660 V (1)		NA NA		<u>'</u>	а
SC2RC0,068/150T	Dual RC	150	6 W.	0,068µF	700 V (2)	NA		2	b	
SC2RC0,22/56T	Duarito	56	10 W.	0,22µF	700 V (2)					L D
SCRCV0,068/150-130T		150	6 W.	0,068µF	125 V (1)	130 V _{RMS}	79 J	57 J		С
SCRCV0,068/150-250T	Single RC + varistor				230 V (1)	$250~\mathrm{V}_\mathrm{RMS}$	134 J	96 J		
SCRCV0,068/150-460T					400 V (1)	460 $V_{\rm RMS}$	203 J	145 J		
SCRCV0,068/150-500T					450 V (1)	$500~\mathrm{V}_\mathrm{RMS}$	268 J	192 J		
SCRCV0,068/150-550T					500 V (1)	$550~\mathrm{V}_{\mathrm{RMS}}$	308 J	216 J	1	
SCRCV0,22/56-130T		56	10 W.	0,22µF	125 V (1)	130 V _{RMS}	79 J	57 J] '	
SCRCV0,22/56-250T	Single RC + varistor				230 V (1)	250 V _{RMS}	134 J	96 J		
SCRCV0,22/56-460T					400 V (1)	460 $V_{\rm RMS}$	203 J	145 J		
SCRCV0,22/56-500T					450 V (1)	$500~\mathrm{V}_{\mathrm{RMS}}$	268 J	192 J		
SCRCV0,22/56-550T					500 V (1)	550 V _{RMS}	308 J	216 J		
SC2RCV0,068/150-130T		150	6 W.	0,068µF	125 V (2)	130 V _{RMS}	79 J	57 J		d
SC2RCV0,068/150-250T	Dual RC + varistor				230 V (2)	250 V _{RMS}	134 J	96 J		
SC2RCV0,068/150-460T					400 V (2)	460 V _{RMS}	203 J	145 J]	
SC2RCV0,068/150-500T					450 V (2)	500 V _{RMS}	268 J	192 J	2	
■ SC2RCV0,22/56-250T	Dual RC + varistor	57	11 W.	1,22µF	230 V (2)	250 V _{RMS}	134 J	96 J	1	
■ SC2RCV0,22/56-460T					400 V (2)	460 V _{RMS}	203 J	145 J	1	
SCRC0,1/150T-2kV	150 Single RC 56		6 W.		750 V (1)			1	а	
SCRC0,1/56T-2kV			10 W.	0,1µF	1000 V (1)	NA				
SCRC0,1/75T-2kV		75 18			1300 V (1)					
SCRC0,07/150T-3kV	Single RC	150	6W.	0,07µF	850 V (1)		NA		1	а

⁽¹⁾⁻Typical voltages suggested for general phase control applications in W1C circuit. ATTENTION, for continuous working near to 90° phase angle the great dissipation can be observed, consult factory for these applications

We manufacture customized values and/or characteristics under request.

⁽²⁾⁻Typical voltages suggested for general phase control applications in rectifier circuits.



ELECTRICAL COMMON SPECIFICATIONS					
Capacitance tolerance	± 10%				
Resistance tolerance	± 10%				
Continuous maximum power dissipation (T _{HS} =85°C)	5 W.				

ENVIRONMENT SPECIFICATIONS	
Humidity max.	50% RH @ 35°C / 90% RH @ 20°C
Pollution degree	III
Terminals to base isolation	5000 V _{RMS} / 1 min

MECHANICAL SPECIFICATIONS					
Mounting position	Any				
A prov. Mainh	70 grs. (Single RC type)				
Aprox. Weight	76 grs. (Dual RC type)				
Operation temperature	-25 to 85 °C				

CIRCUIT CONFIGURATION



Fig. a: Single RC type



Fig. b: Dual RC type

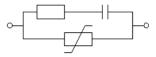


Fig. c: Single RC + varistor type

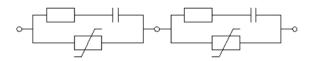


Fig. d: Dual RC + varistor type

DIMENSIONS

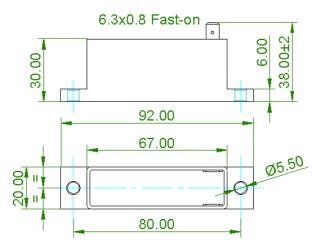


Fig. 1: Single RC module

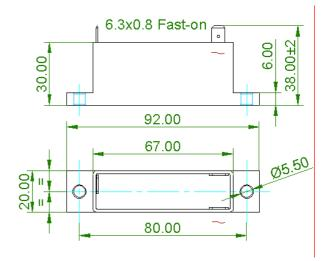
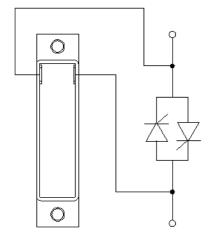


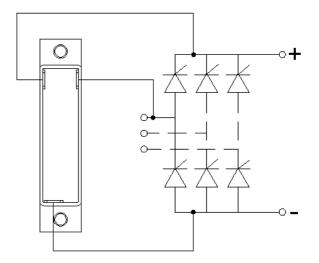
Fig. 2: Dual RC module

All dimensions in mm



TYPICAL APPLICATION CIRCUITS





Single RC module

Dual RC module

Cost Effective Products

SEMICODE ELECTRONICA

Offers to the market a comprehensive range of products from recognized manufacturers at the best price/quality ratio, this products are provided with a basic reference code that allows maintaining the same product reference even if the original device manufacturer is replaced. SEMICODE product reference has to be considered as a generic brand.

Seeking the market needs and trends, we are constantly increasing the product portfolio with new products and suppliers, please ask for the updated information available to our local contacts.

SEMICODE products include semiconductors, passive components and accessories focused in power electronics market.

Datasheet Annotations:

SEMICODE ELECTRONICA annotate datasheets in the top left hard corner of the front page, to indicate product status. The annotations are as follows:

Tentative information: This is the most tentative form of information and represents a very preliminary specification. No actual design work on the product has been started.

Preliminary Information: The product is in design and development. The datasheet represents the product as it is understood but details may change.

Advance Information: The product design is complete and final characterisation for volume production is well in hand.

No Annotation: The product parameters are fixed and the product is available to datasheet specification.

NOTICE: The technical data are to specify components, not to guarantee their properties. No warranty or guarantee expressed or implied is made regarding delivery or performance. The Company reserves the right to alter without prior notice the specification of any product. Information concerning possible methods of use is provided as a guide only and does not constitute any guarantee that such methods of use will be satisfactory in a specific piece of equipment. It is the user's responsibility to fully determine the performance and suitability of any equipment using such information and to ensure that any publication or data used is up to date.

All brand names and product names used in this publication are trademarks, registered trademarks or trade names of their respective owners.

© SEMICODE ELECTRONICA 2008. TECHNICAL DOCUMENTATION – NOT FOR RESALE